

## Arata Creek

2470 SW Halsey St. Troutdale, Oregon 97060 • (503) 262-4850

# **Burlingame Creek**

876 NE 8th St. Gresham, Oregon 97030 • (503) 262-4050

## **Program Description**

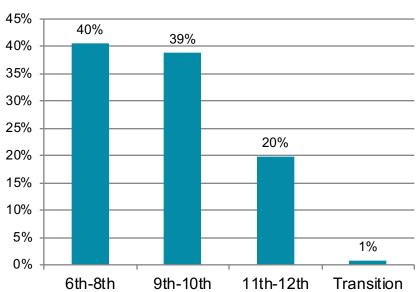
Arata Creek and Burlingame Creek schools provide educational programs for students from 6<sup>th</sup> grade to age 21 on IEPs who have had persistent behavior challenges in school. Students are taught new social and academic skills and strategies that will allow them to be successful in school as well as in the community and work place. The Creeks schools serve students from Multnomah County and other school districts by contract.

## Student History

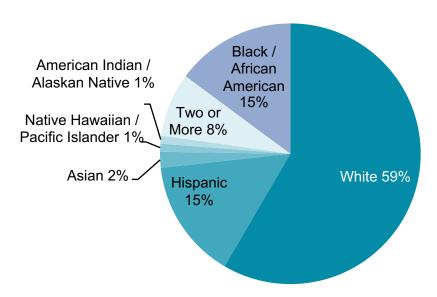
<b>♣</b>	Average Daily Attendance Rate	87%
ᢧᡗᡕᡎ	Average Daily Students Served	108
(L)	Average Length in Program	Full Year
• <u>•</u> ••	Students Served in a Calendar Year	121
圕	Students Transferred to Less Restrictive Environment	14
	% Eligible Students Who Graduated	100%

## Student Demographics 2018-2019





Race / Ethnicity Distribution



#### **Students**

Districts Served*	Total Students Served	Male:Female:X	% English Language Learner
10	121	86:14:0	<5%

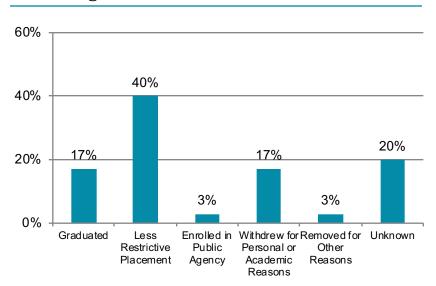
% Special	% Talented and	% Section 504	% Economically
Education	Gifted		Disadvantaged
100	0	0	77%

#### Staff

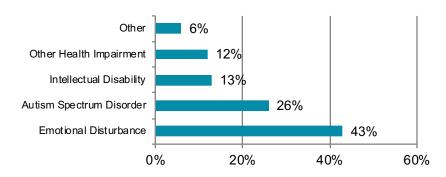
Teaching Staff	Teaching Staff Support Staff		Instructional Assistants	
10.5	7.5	2.1	35.7	

<sup>\*</sup> Includes 8 component districts and 2 non-component districts

# Post Program Outcome



## Special Education Eligibility



#### Performance Measures

STAR assessments are taken as pre and post at 12-week intervals. Growth is indicated as the averaging of all 12-week intervals in a school year. Student growth is measured as Grade Equivalent.

Participation rate criteria are in place to ensure district tests all eligible students.

#### Performance of students enrolled in the program for at least 12 weeks.

Did at least 95% of students in this program take required assessments?

No

	2018-19 Intake - Reading	2018-19 Growth – Reading	2018-19 Intake - Math	2018-19 Growth – Math
Students in grades 6-8	4.0	+0.5	3.6	-1.7
Students in grades 9-10	6.5	-1.1	5.8	+0.3
Students in grades 11-12	5.8	+0.4	5.6	0.0



MESD is a nationally accredited educational cooperative that provides programs, services, and academic placement options on a regional basis to school districts in Multnomah County and beyond.