

# Three Lakes / Riverside YCEP

4400 Lochner Rd SE, Albany, Oregon 97322 • (541) 791-5904

### **Program Description**

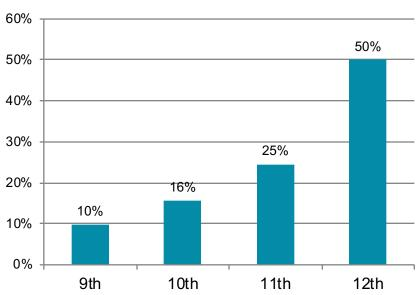
Three Lakes High School and Riverside School provide educational services leading up to a diploma and/or GED for students incarcerated in the Oak Creek Oregon Youth Correctional Facility in accordance with Oregon Administrative Rule 581-015- 2585. Students are served up to age 24.

### **Student History**

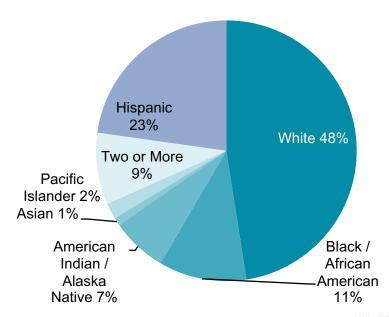
| <b>♠</b> | Average Daily Attendance Rate                           | 99%      |
|----------|---|----------|
| ያኢላ      | Average Daily Students Served                           | 52       |
| <b>(</b> | Average Length in Program                               | 6 months |
|          | Students Served in a Calendar Year                      | 102      |
|          | Average # Credits Earned Per Student, 18-19 School Year | 10.7     |
|          | Average # CTE Credits Earned Per Year                   | 1.7      |

# Student Demographics 2018-2019





Race / Ethnicity Distribution



#### **Students**

| % Students<br>Multiple<br>Enrollments | % Students Previously Listed as Dropouts | Male:Female:X | % English<br>Language<br>Learner |
|---------------------------------------|--|---------------|----------------------------------|
| 25%                                   | **                                       | 1:24          | <5%                              |

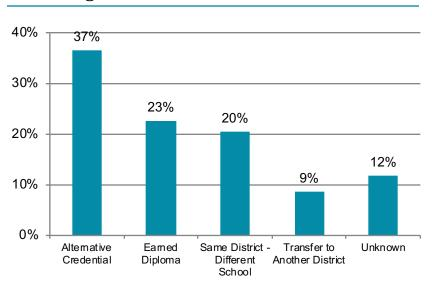
| % Special | % Talented and | % Section 504 | % Economically |
|-----------|----------------|---------------|----------------|
| Education | Gifted         |               | Disadvantaged  |
| 30%       | 0              | <5%           | 100%           |

#### Staff

| Teaching Staff | Support Staff | Administrators | Instructional<br>Assistants |
|----------------|---------------|----------------|-----------------------------|
| 4.33           | 1.04          | 0.4            | 1.87                        |

<sup>\*\*</sup> Data was not tracked in 2018-2019

# Post Program Outcome



#### Performance Measures

STAR assessments are taken as pre and post at 12-week intervals. Growth is indicated as the averaging of all 12-week intervals in a school year. Student growth is measured as Grade Equivalent.

Participation rate criteria are in place to ensure district tests all eligible students.

| Performance of students enrolled in the program for at least 12 weeks. |                              |                              |  |
|--|------------------------------|------------------------------|--|
| Did at least 95% of students in this prograssessments?                 | No                           |                              |  |
|  | 2018-19<br>Average<br>Intake | 2018-19<br>Average<br>Growth |  |
| English Language Arts  |                              |                              |  |
| Students in grade 9  | 8.6                          | +1.1                         |  |
| Students in grade 10   | 7.2                          | +1.6                         |  |
| Students in grade 11   | 7.8                          | +0.8                         |  |
| Students in grade 12   | 7.7                          | +1.5                         |  |
| Mathematics  |                              |                              |  |
| Students in grade 9  | 7.7                          | +2.9                         |  |
| Students in grade 10   | 6.6                          | +2.8                         |  |
| Students in grade 11   | 8.4                          | +0.3                         |  |
| Students in grade 12   | 7.1                          | +2.5                         |  |

<sup>\*</sup> Sample size is too small to publish data



MESD is a nationally accredited educational cooperative that provides programs, services, and academic placement options on a regional basis to school districts in Multnomah County and beyond.